DATAHAVEN 25 Years of Data for Community Action

Measuring well-being and opportunity in Connecticut neighborhoods

Mark Abraham Executive Director, DataHaven Fellow, W.K. Kellogg Foundation Email: info@ctdatahaven.org Phone: (203) 500-7059 Twitter: @ctdata / @urbandata





Pursue racial equity for all children racis and racis an

Healthy Kids HEALTHY BIRTH WEIGHT AND OPTIMAL DEVELOPMENT

Partner with diverse continue amplifying their voices and helping create conditions in united all children can thrive. With ber at a ight the code conditions in united all children can thrive. While ber at a ight Increase the number of children born at a

Secure Families

OPTIMAL CHILD DEVELOPMENT

200 PERCENT ABOVE POVERTY

Increase the number of children and families living at least 200 percent above the poverty level.



A Partner With Communities Where Children Come First

... targeted work up until 24 years of age.

DATAHAVEN

Data for Community Action



Outcome Category	Example		
Shift in Social Norms	Public awareness & attitudes		
Strengthened Organizational Capacity	Leadership development, infrastructure		
Strengthened Alliances	Partners & "unlikely allies"		
Strengthened Base of Support	<i>Efficacy of people & alliances (e.g., voting, influential backers)</i>		
Improved Policies	Funding, pilot programs, research		
Changes in Impact	Population and system conditions		

Reference: Annie E. Casey Foundation / ORS, 2007

DATAHAVEN Data for Community Action



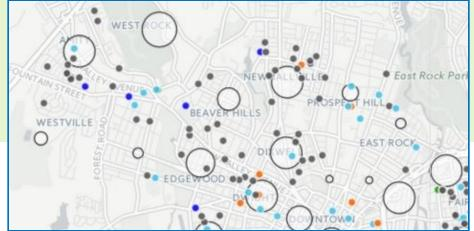
"If you want to achieve an equitable outcome, it starts with disaggregated data. We need to have the courage to look within ourselves and see who is, and who isn't, doing well." -Angela Blackwell, PolicyLink, at Ford Foundation, 2/2014



"[Data] is about whether we really want to have a democracy, and whether we really want to empower folks who are disempowered now." -New Haven Mayor Toni Harp, at Hartford Library, 3/2014



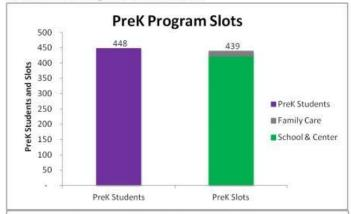
DATAHAVEN Data for Community Action

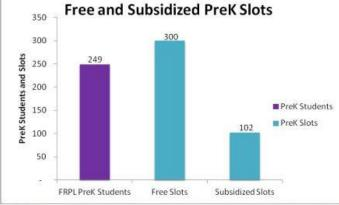


New Haven Early Childhood Council

2013-14 New Haven PreK Enrollment and Accessibility Commissioned by New Haven Early Childhood Council

Westville, Amity, and West Rock





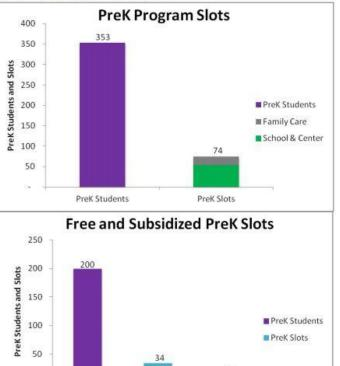
Beaver Hills and Newhallville

FRPL PreK

Students

Assembled by DataHaven

March 2015



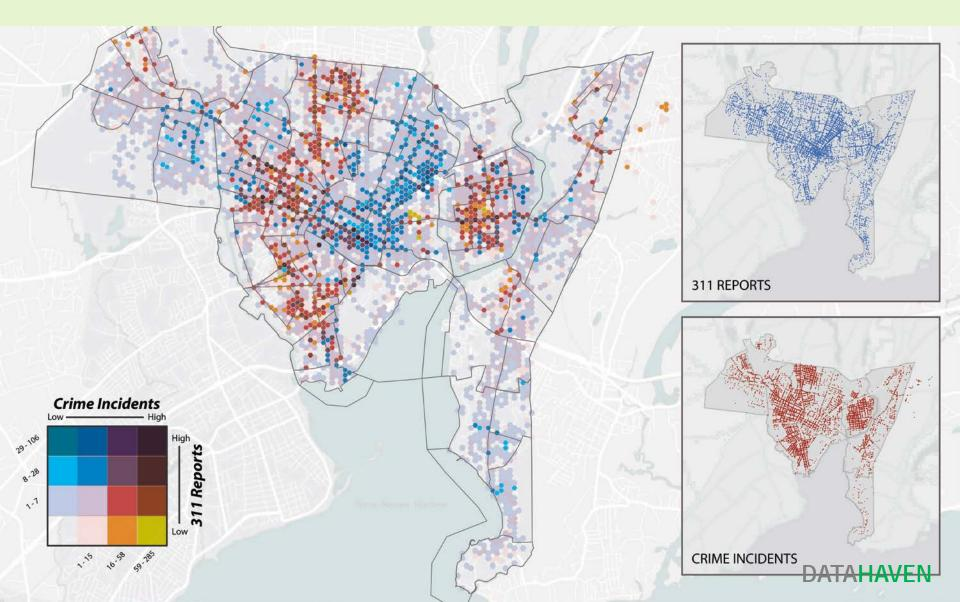
Free Slots

0

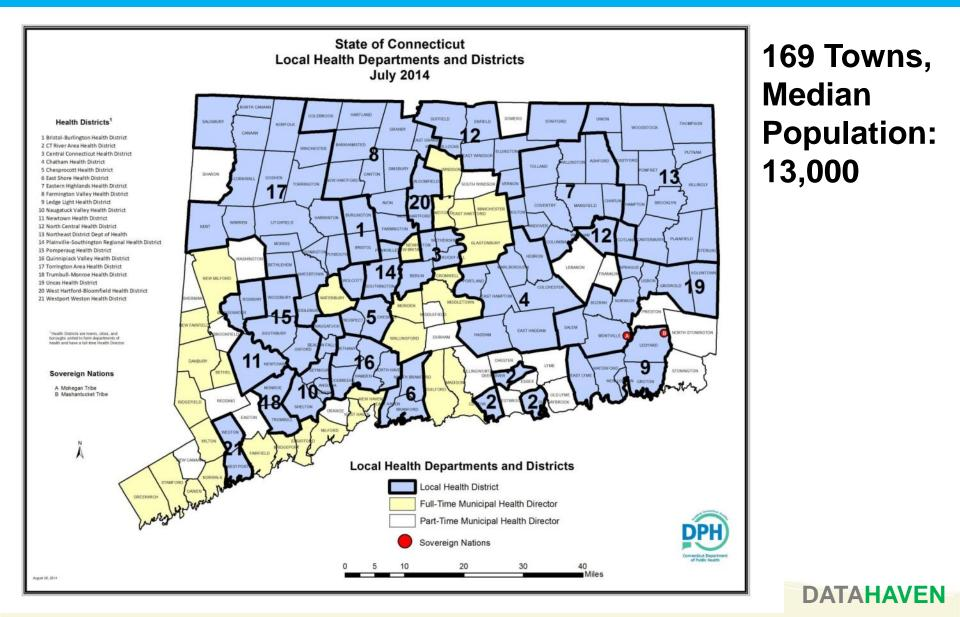
Subsidized Slots

DataHaven interactive map http://cdb.io/1Flyrnl

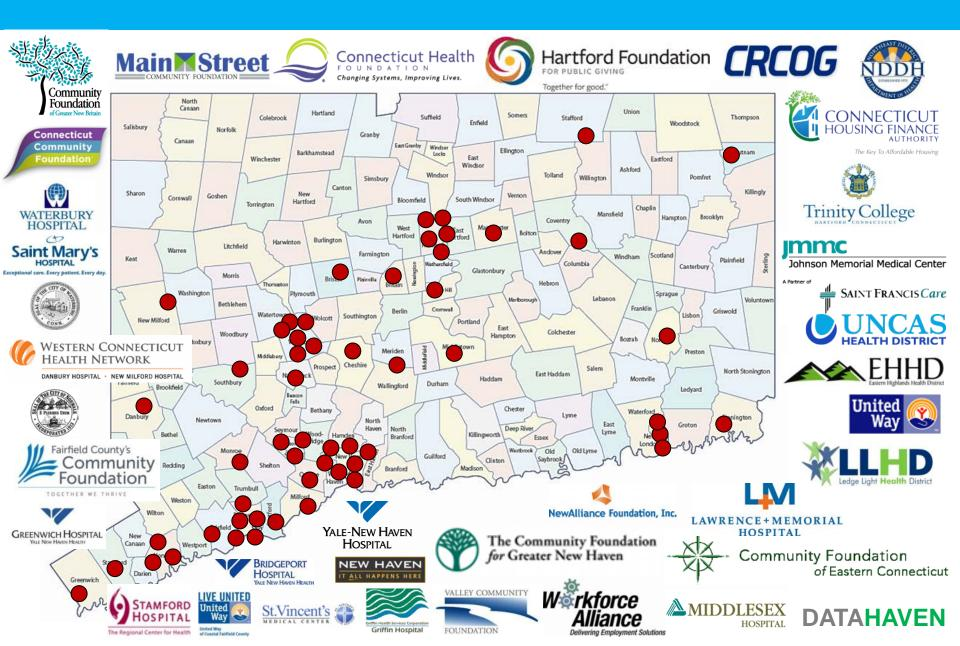
DATAHAVEN Data for Community Action




Community Wellbeing Survey – Rationale



Community Wellbeing Survey – 2015 Funders



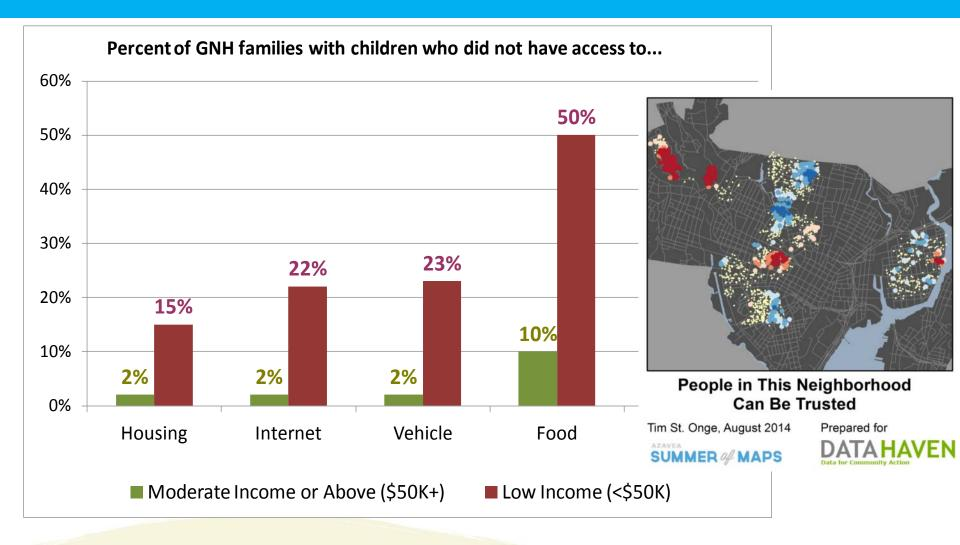
Community Wellbeing Survey – Items Measured



Neighborhood Environment (Safety, Parks, Walkability, Social Cohesion) Education Access Economic Mobility Transportation Housing Quality Macroeconomic Trends Demographics (e.g., children under 5)

* = Key determinant of individual well-being (OECD, 2014)

Community Wellbeing Survey – Example Data



Greater New Haven Community **Index** 2013

Benchmarking the People, Economic Opportunity, Health Needs, and Civic Life of Our Region



The Community Foundation for Greater New Haven

YALE-NEW HAVEN HOSPITAL

ANNIE E. CASEY FOUNDATION NEWALLIANCE FOUNDATION

A Core Program of DataHaven DATAHAVEN

for Community Action



Carolyn Foundation

UNITED WAY OF GREATER NEW HAVEN

NH

HD

CARE

THE UNITED ILLUMINATING COMPANY AND SOUTHERN CONNECTICUT GAS

Lead Author Mark Abraham

Co-Authors

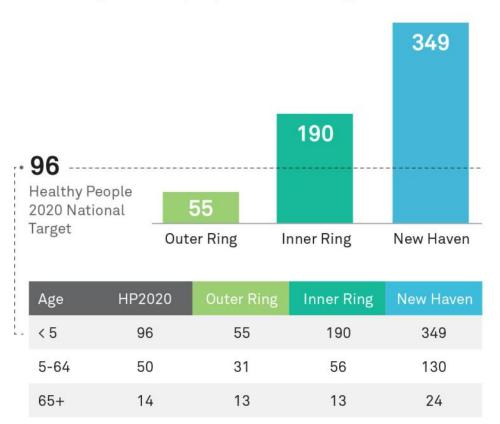
Sarah Conderino Nicholas Defiesta Amanda Durante Mario Garcia Matthew Higbee **Jeannette Ickovics** Augusta Mueller Jonathan Park

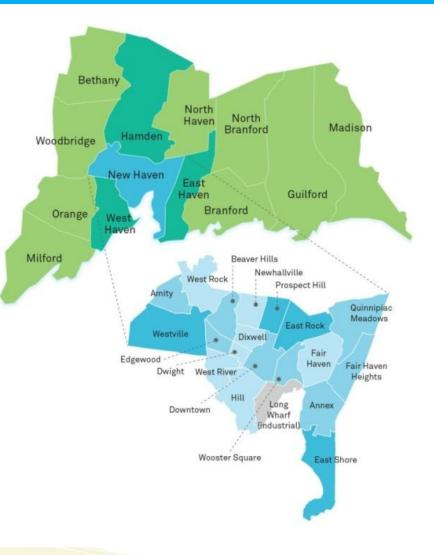
Download www.ctdatahaven.org

Community Index

Asthma 4.13

ER visits per 10,000 people, annual average, 2010-2012





DataHaven Greater New Haven Community Index 2013

Community Index

Key Values

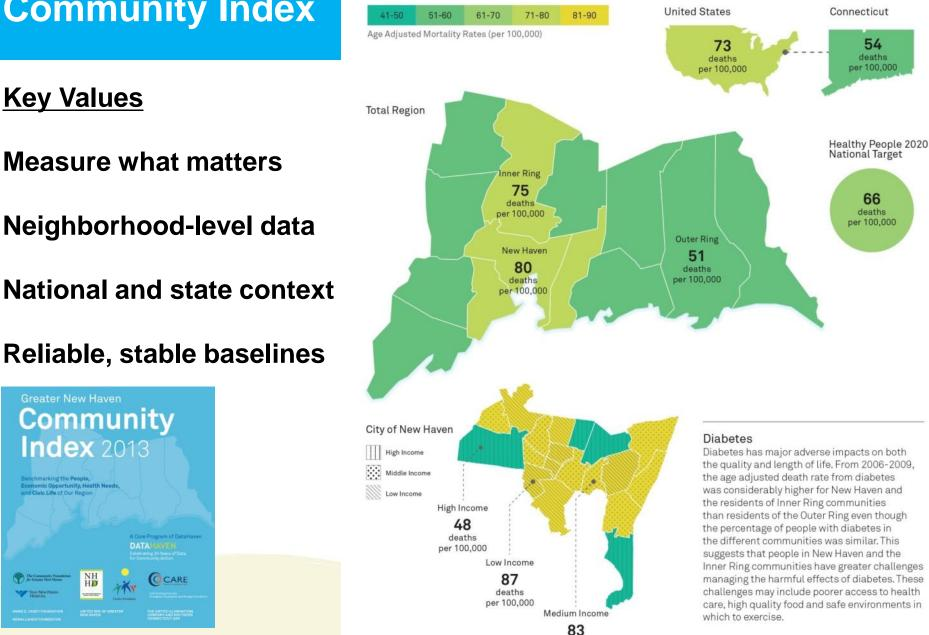
Greater New Haven

Benchmarking the People, Economic Opportunity, Health Needs, and Civic Life of Our Region

Community

Index 2013

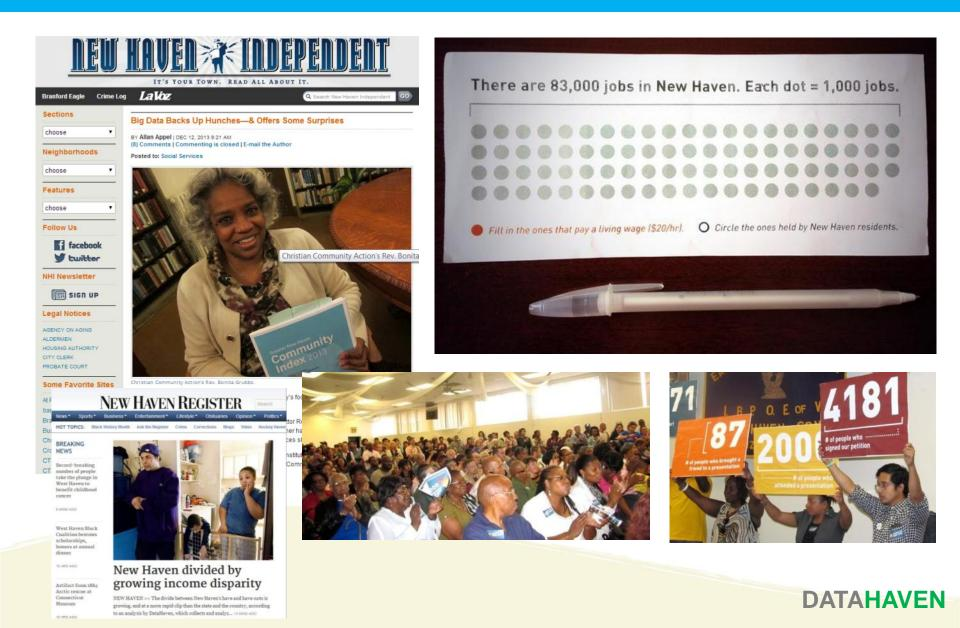
Diabetes Age Adjusted Mortality Rates, 2006-2010 4.14



DataHaven Greater New Haven Community Index 2013

CARE

Community Index – Measuring Results



Community Index – Measuring Results

new haven 🔊 City Transformation Plan

COLLEGE AND CAREER new haven goal: all youth graduate prepared for success in college and career



Increase students enrolling without remediation from 14% to 40% by 2020 Increase number of students receiving scholarships to 400 by 2020

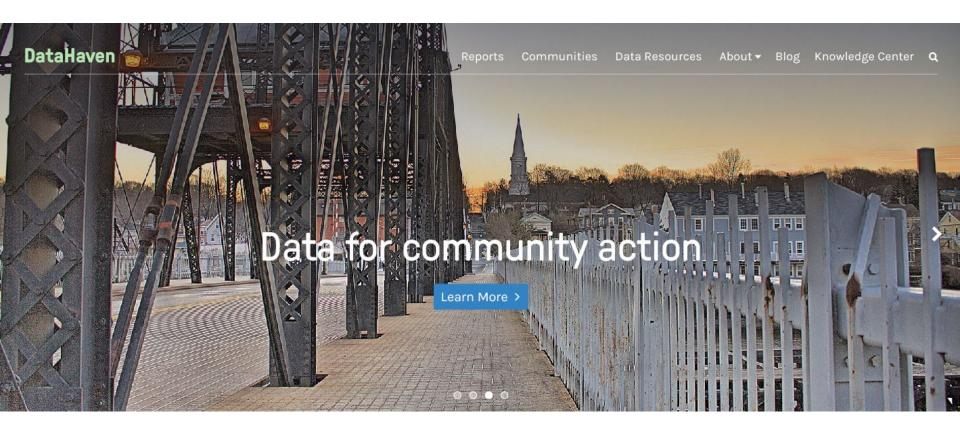
FIGHT CRIME goal: all neighborhoods are safe and all residents get a second chance

verage in the lower income neighborhoods			
Violent crime per 1000 residents in low income neighborhoods Min rate 18 Max rate 30 CT 3	Help communities police themselves by building trust between residents, community organizations, and New Haven Police Department	Provide support for employment, housing, and other needs for residents reentering from prison through the Fresh Start Reentry Initiative and	Reconnect at-risk youth with individualized coaching, support, and access to services via community-based initiatives
Tell us what you think! What can New Haven do to help? eaths from Assault, 2006-2010, DataHaven	neighborhoods from	crime rate in lower ine m 18-30/1,000 people	
Cry of later handless of the Cry	less than 6/1,000 by 2018 • Increase number of youth reached by YouthSTAT from 300 in 2014 to 500 by 2017 • Reduce recidivism rate for adults and youth by 25% by 2020		
Arrier Arrier Barrier Barrier	Who needs to	Community Manager Community Agencie: New Haven Police De	and Businesses

CAREGIVERS Caregivers can sur are their children's first and strs, and sometimes need skill building to fulfal the WE WILL are read to develop guage skills and better ell us what you think! an New Haven do to help?

AFFORDABLE HOUSING newhaven @ goal: healthy homes at all income levels





ctdatahaven.org